



EMI/RFI Filter with high attenuation for industrial and residential applications

APPROVALS:









FIN33.(003 - 020).F

FEATURES

- · Rated current from 3 to 75A
- · Very low leakage current
- Faston connections
- Panel mounting

MARKETS

- Conveyors
- · Vending machinery
- Power supplies
- · Medical equipment

BENEFITS

- 5 Year warranty
- High differential and common mode attenuation
- Very compact design
- Excellent quality and value

ORDERING CODE

FIN33 .020

Model Current (A) Connection

F = Faston

V = Screws

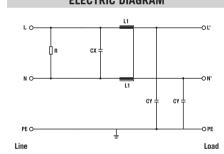


FIN33.(040 - 075).V

ATTENUATION INDICATOR



ELECTRIC DIAGRAM



TECHNICAL SPECIFICATIONS

Nominal voltage	0 / 250 Vac					
Frequency	50 – 60 Hz					
Rated current	3 to 75A					
Potential test voltage phase to phase	1750 Vdc (2 sec.)					
Potential test voltage phase to ground	2150 Vdc (2 sec.)					
Leakage current normal conditions	< 1 mA *					
Leakage current worst conditions	< 3 mA					
IP Protection	IP00					
Overload capability	4 x Rated current (Switch ON)					
	2 x In 10 seconds					
	1.5 In for 10 minutes					
Climatic class	-40 / +85° C					
MTBF at 40°C	250.000 Hrs					

Voltage 230 Vac phase to ground 50 Hz / 40°C



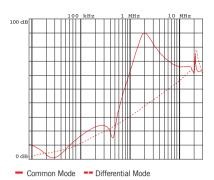
ELECTRICAL CHARACTERISTICS

FIN33	Rated Current 40°C	Rated Current 50°C	Power Loss (W)
.003.F	3	2	1.5
.006.F	6	5	2.1
.010.F	10	8	2.8
.020.F	20	16	3.8
.040.V	40	32	4.5
.050.V	50	40	5.5
.075.V	75	60	7

CONNECTIONS

	LINE	PE				
Solid Cable (mm²)	Stranded Cable (mm²)	Terminal Torque (Nm)	d1 (mm)	Torque (Nm)		
0.2 - 6	0.5 - 4	-	-	-		
0.2 - 6	0.5 - 4	-	-	-		
0.2 - 6	0.5 - 4	-	-	-		
0.2 - 6	0.5 - 4	-	-	-		
-	-	4	M5	4		
-	-	6	M6	4		
-	-	14	M8	4		

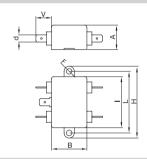
TYPICAL ATTENUATION



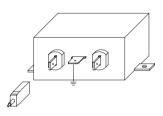
MECHANICAL DIMENSIONS mm

FIN33	A	В	V	F	Н	1	L	N	d	Weight Kg.	Case
.003.F	20.5	33	14	5	66	45	56	-	6.5	0.13	1
.006.F	20.5	33	14	5	66	45	56	-	6.5	0.13	1
.010.F	20.5	33	14	5	66	45	56	-	6.5	0.2	1
.020.F	39	51.8	14	5	84	65	74	-	6.5	0.18	2
.040.V	40	86.6	20	6x4	107	100	55	96	M5	0.18	3
.050.V	50	100	25	6x4	125	180	120	115	M6	0.30	4
.075.V	72	120	30	8x4	152	182	120	135	M8	0.40	5

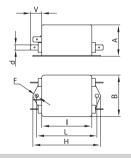
CASE 1



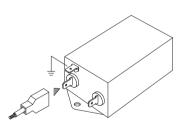
ASSEMBLY CONNECTION "F"



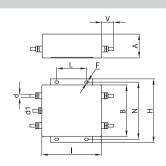
CASE 2



ASSEMBLY CONNECTION "F"



CASE 3, 4, 5



ASSEMBLY CONNECTION "V"

