



EMI/RFI Filter with high attenuation for industrial applications

APPROVALS:







FIN538.(005 - 030).M

FEATURES

- · Rated current from 5 to 30A
- High differential and common mode attenuation
- · Low leakage current
- DIN rail mounting

MARKETS

- Conveyors
- · Testing equipment
- · High tech machinery
- Automated machinery

BENEFITS

- 5 Year warranty
- Easy installation
- · Very compact design
- Helps pass immunity and emission tests for the IEC61000-6-2 and IEC61000-6-4 Standards

ORDERING CODE

FIN538 .016 .M

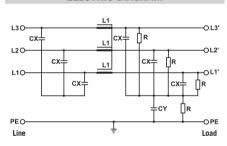
Model Current (A) Connection

M = Terminal block

ATTENUATION INDICATOR



ELECTRIC DIAGRAM



TECHNICAL SPECIFICATIONS

Nominal voltage	0 / 480 Vac					
Frequency	50 – 60 Hz					
Rated current	5 to 30A					
Potential test voltage phase to phase	2200 Vdc (2 sec.)					
Potential test voltage phase to ground	2900 Vdc (2 sec.)					
Leakage current normal conditions	< 10 mA *					
Leakage current worst conditions	< 80 mA					
IP Protection	IP20					
Overload capability	4 x Rated current (Switch ON)					
	2 x In 10 seconds					
	1.5 In for 10 minutes					
Climatic class	-40 / +85° C					
MTBF at 40°C	250.000 Hrs					

 * Voltage 230 Vac phase to ground 50 Hz / 40° C



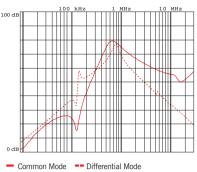
ELECTRICAL CHARACTERISTICS

FIN538	Rated Current 40°C	Rated Current 50°C	Power Loss (W)
.005.M	8	6	8
.010.M	14	12	10
.016.M	18	16	12
.025.M	28	25	15
.030.M	35	32	23

CONNECTIONS

	PE					
Solid Cable (mm²)	Stranded Cable (mm²)	Cable Terminal Block				
1 - 4	1 - 4	1.8	1.8			
1 - 4	1 - 4	1.8	1.8			
1 - 4	1 - 4	1.8	1.8			
1 - 4	1 - 4	1.8	1.8			
1 - 4	1 - 4	1.8	1.8			

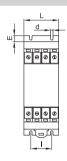
TYPICAL ATTENUATION

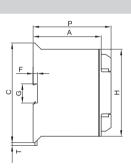


MECHANICAL DIMENSIONS mm

FIN538	A	E	C	Р	F	Н	- 1	L	G	d	T	Weight Kg.	Case
.005.M	112	10	166	130	7	146	35	59	37.5	4.5	4	1.15	1
.010.M	112	10	166	130	7	146	35	59	37.5	4.5	4	1.15	1
.016.M	112	10	166	130	7	146	35	59	37.5	4.5	4	1.15	1
.025.M	112	10	166	130	7	146	35	59	37.5	4.5	4	1.15	1
.030.M	112	10	166	130	7	146	35	59	37.5	4.5	4	1.15	1

CASE 1





ASSEMBLY CONNECTION "M"

